


Series: Antenna Accessories

Description: Do-Everything Antenna Bracket

PART NUMBER: BRKXXXX



Features:

- Universal multipurpose design
- U-Bolts & washers included
- Weight 1.54 lb
- Material: Carbon Steel
- RoHS compliant
- Features for cable management



All dimensions are in mm / inches

Issue: 1912

In the effort to improve our products, we reserve the right to make changes judged to be necessary. CONFIDENTIAL AND PROPRIETARY INFORMATION

This document contains confidential and proprietary information of Pulse Electronics, Inc. (Pulse) and is protected by copyright, trade secret and other state and federal laws. Its receipt or possession does not convey any rights to reproduce, disclose its contents, or to manufacture, use or sell anything it may describe. Reproduction, disclosure or use without specific written authorization of Pulse is strictly forbidden.

For more information: Pulse Worldwide Headquarters 15255 Innovation Drive #100 San Diego, CA 92128 USA

Tel:1-858-674-8100

Pulse/Larsen Antennas 18110 SE 34th St Bldg 2 Suite 250 Vancouver, WA 98683 USA Tel: 1-360-944-7551 Europe Headquarters Pulse GmbH & Do, KG Zeppelinstrasse 15 Herrenberg, Germany Tel: 49 7032 7806 0 Pulse (Suzhou) Wireless Products Co, Inc. 99 Huo Ju Road(#29 Bldg,4th Phase Suzhou New District Jiangsu Province, Suzhou 215009 PR China Tel: 86 512 6807 9998



Applications:

- I-beam mounting
- Ceiling mounting
- Pole mounting
- Wall mounting
- Fits a variety of antenna types:
 - Direct mount antenna with radome. (BRK0003; BRK0004)
 - Baton style omni antennas (BRK0003; BRK0004)
 - Adhesive mount antennas
 - NMO mount (BRK0005)
 - DAS antenna (BRK0005)





Series: Antenna Accessories

Description: Do-Everything Antenna Bracket

PART NUMBER: BRKXXXX

MECHANICAL SPECIFICATIONS

Overall Length Weight Material 8.23x6.30x2.95 inch 1.54 lb (Just bracket weight) Carbon Steel with Dacroment finish (see Appendix A for details)

ENVIRONMENTAL SPECIFICATIONS

Operating Temperature	-40~+85°C
Storage Temperature	-40~+85°C
RoHS Compliant	Yes
Salt Mist	96H

MECHANICAL COMPONENTS

P/N	COMPONENTS	WEIGHT
BRK0003	Bracket + 2pcs Plug Bolt + 2pcs M8 Bolt + 1set "U" bolt	1KG
BRK0004	Bracket + 2pcs Plug Bolt + 2pcs M8 Bolt	0.8KG
BRK0005	Bracket + 2pcs Plug Bolt + 2pcs M8 Bolt + 1set "U" bolt	1KG





Issue: 1912

In the effort to improve our products, we reserve the right to make changes judged to be necessary.

CONFIDENTIAL AND PROPRIETARY INFORMATION

2



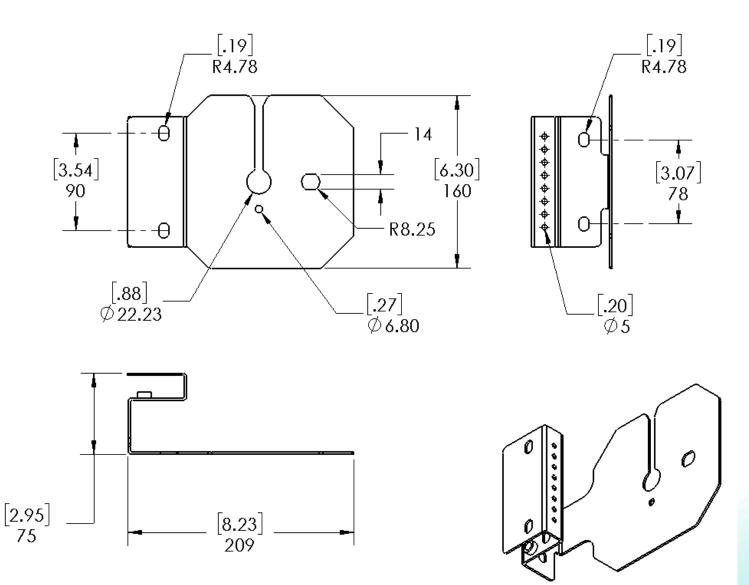
Description: Do-Everything Antenna Bracket

Series: Antenna Accessories

PART NUMBER: BRKXXXX

MECHANICAL DRAWING BRACKET (BRK0003; BRK0004)

Direct Mount, Multiband and SMA Bulkhead Antennas



Issue: 1912

In the effort to improve our products, we reserve the right to make changes judged to be necessary. CONFIDENTIAL AND PROPRIETARY INFORMATION

3



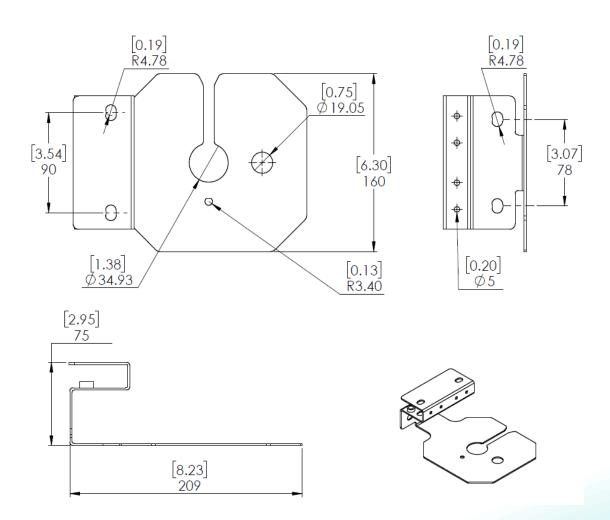
Series: Antenna Accessories

Description: Do-Everything Antenna Bracket

PART NUMBER: BRKXXXX

MECHANICAL DRAWING

BRACKET (BRK005) DAS, NMO, and SMA Bulkhead Mounted Antennas



Issue: 1912

In the effort to improve our products, we reserve the right to make changes judged to be necessary. CONFIDENTIAL AND PROPRIETARY INFORMATION



4



Description: Do-Everything Antenna Bracket

Series: Antenna Accessories

PART NUMBER: BRKXXXX

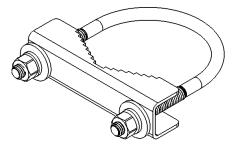
MECHANICAL DRAWING

Other Accessories:

Choose necessary parts according to the using environment. M8 bolt used for attachment to Ibeam, "U" bolt used for attachment to pole, plug bolt used for attachment to wall.



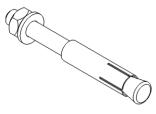
2pcs M8 bolt



1sets pulse "U" type bolt

In the effort to improve our products, we reserve the right to make changes judged to be necessary.

Issue: 1912



2pcs 5/16-18 UNC plug bolt Alternatively M8 Bolt may be used



5



Series: Antenna Accessories

Description: Do-Everything Antenna Bracket

PART NUMBER: BRKXXXX

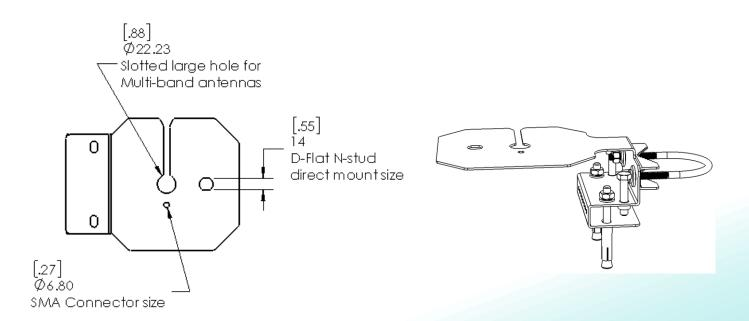
Installation Instruction

INSTALLATION(BRK0003; BRK0004):

This Bracket is used to allow Pulse multi-band antennas, radome omniantennas and small stick antenna to be attached to I-beam, pole and to wall.

3 Hole Sizes for 3 types of antennas:

- Slotted large hole for Multi-band antennas
- D-Flat N-stud direct mount size
- SMA Bulkhead Connector size



Issue: 1912

In the effort to improve our products, we reserve the right to make changes judged to be necessary. CONFIDENTIAL AND PROPRIETARY INFORMATION



6



Series: Antenna Accessories

Description: Do-Everything Antenna Bracket

PART NUMBER: BRKXXXX

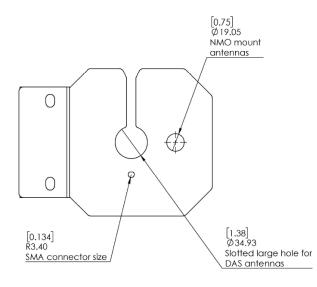
Installation Instruction

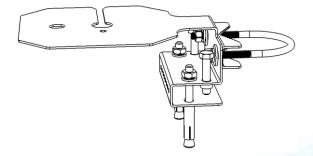
INSTALLATION (BRK0005):

This Bracket is used to allow Pulse DAS antennas, NMO antennas and small stick antenna to be attached to I-beam, pole and to wall.

3 Hole Sizes for 3 types of antennas:

- Slotted large hole for DAS antennas
- NMO direct mount antennas.
- SMA Bulkhead Connector size





Issue: 1912

In the effort to improve our products, we reserve the right to make changes judged to be necessary. CONFIDENTIAL AND PROPRIETARY INFORMATION



7

Pulse LARSEN Antennas

TECHNICAL DATA SHEET



Description: Do-Everything Antenna Bracket

PART NUMBER: BRKXXXX

Installation small stick antennas to bracket

 As shown in Figures 2&3. assemble jumper to bracket ,and then install small stick antenna as shown in Figure 1.

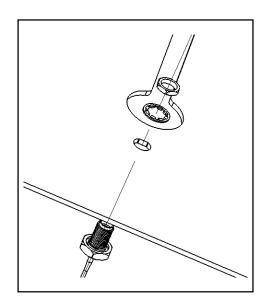


Figure 2.

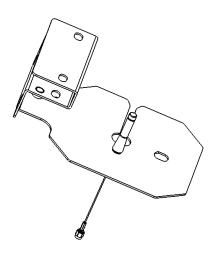


Figure 1.

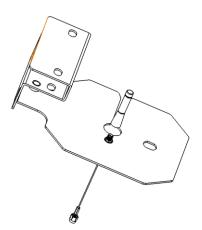


Figure 3.



8

Issue: 1912

In the effort to improve our products, we reserve the right to make changes judged to be necessary. CONFIDENTIAL AND PROPRIETARY INFORMATION



Description: Do-Everything Antenna Bracket

Series: Antenna Accessories

PART NUMBER: BRKXXXX

Installation Instruction-attached to I-beam

- 1. As shown in Figures 1 and 2, preassemble antenna to bracket.
- As shown in Figures 3 and 4, attach the bracket + pre-assembled antenna to bottom edge surface, and antenna downward. Bracket components assemble as below figure 5.
- 3. Bracket comments assemble with I-beam as below figure 5.

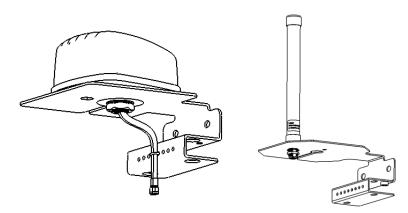
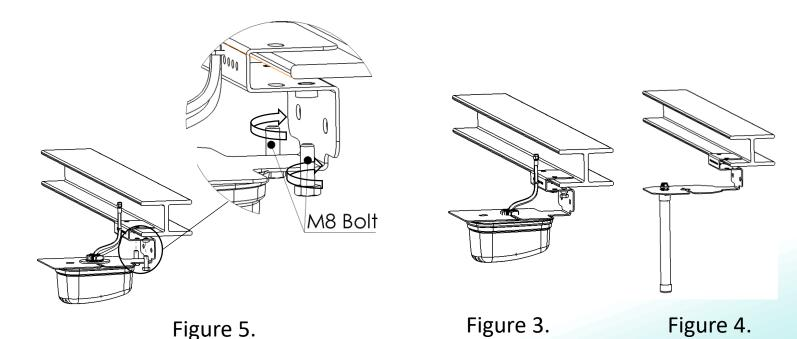


Figure 1.

Figure 2.



Issue: 1912

In the effort to improve our products, we reserve the right to make changes judged to be necessary. CONFIDENTIAL AND PROPRIETARY INFORMATION





Description: Do-Everything Antenna Bracket

Series: Antenna Accessories

PART NUMBER: BRKXXXX

Installation Instruction-attached to vertical pole

- As shown in Figures 1 and 2, pre-1. assemble antenna to bracket.
- 2. As shown in Figures 3 and 4, attach the bracket + pre-assembled antenna to the top of pole, the top surface of the mounting pole should not exceed the top surface mounting of the bracket otherwise the antenna radiation may be negatively affected.
- 3. Bracket components assemble as below figure 5.
- Usable pipe max diameter 70mm. 4.

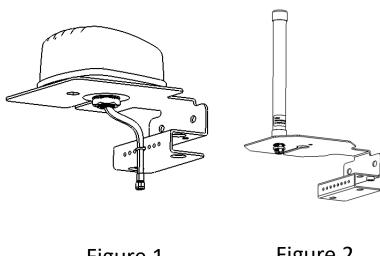


Figure 1.

Figure 2.

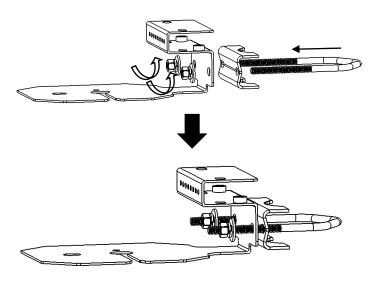
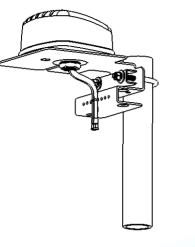


Figure 5.



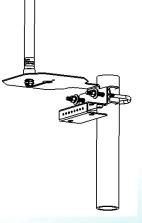


Figure 3.

Figure 4.



Issue: 1912

In the effort to improve our products, we reserve the right to make changes judged to be necessary. CONFIDENTIAL AND PROPRIETARY INFORMATION



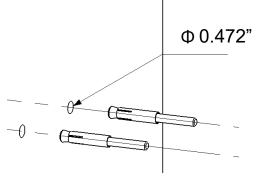
Description: Do-Everything Antenna Bracket

Series: Antenna Accessories

PART NUMBER: BRKXXXX

Installation Instruction-attached to wall

- As shown in Figures 1 and 2, pre-1. assemble antenna to bracket.
- As shown in figure 5 ,drill a 2. $\Phi12mm$ (Φ 0.472") , 55mm (2.165") depth hole one the wall .





Assemble bracket components as 3. below figure 6

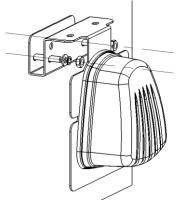


Figure 6.

Issue: 1912

In the effort to improve our products, we reserve the right to make changes judged to be necessary.

CONFIDENTIAL AND PROPRIETARY INFORMATION This document contains confidential and proprietary information of Pulse Electronics, Inc. (Pulse) and is protected by copyright, trade secret and other state and federal laws. Its receipt or possession does not convey any rights to reproduce, disclose its contents, or to manufacture, use or sell anything it may describe. Reproduction, disclosure or use without specific written authorization of Pulse is strictly forbidden.

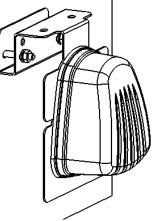


Figure 3.

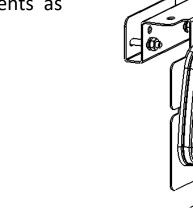
Figure 1.

Figure 4.

9

Figure 2.







Series: Antenna Accessories

Description: Do-Everything Antenna Bracket

PART NUMBER: BRKXXXX

Environmental Conditions

• Humidity

Moisture resistance 6 cycles at 55°C Paragraph 5.2 of standard NF-EN-60068-2-30 +95% RH @ +25°C for 12 h and +55°C for 12h in 6 cycles (= 6 days) Total: 144 hours

• Salt Mist

96H NSS /Paragraph 6.5 of standard NF -EN ISO9227 5% NaCl spray for 96 h, @ +35°C , +95% RH

• Temperature Cycle

- 1. Room Temperature to -40°C (2hours)
- 2. Storage for 2 hours at -40°C
- 3. -40°C to 85°C (2hours)
- 4. Storage for 2 hours at 85°C
- 5. 85°C to -40°C (2hours)
- 6. Repeat from 2 to 5 for 5 cycles
- 7. -40°C increase to room temperature within 2 hours



12

Issue: 1912

In the effort to improve our products, we reserve the right to make changes judged to be necessary. CONFIDENTIAL AND PROPRIETARY INFORMATION





Description: Do-Everything Antenna Bracket

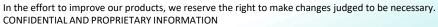
PART NUMBER: BRKXXXX

Environmental Conditions

• Storage Temperature

-40°C / +85°C

- 1. Room Temperature at -40°C within 2 hours;
- 2. Storage for 16 hours at -40°C;
- -40°C room temperature within 2 hours
 Total: 20 hours
- 1. Room Temperature at +85°C within 2 hours
- 2. Storage for 16 hours at +85°C ;
- +85°C room temperature within 2 hours
 Total: 20 hours







Series: Antenna Accessories

Description: Do-Everything Antenna Bracket

PART NUMBER: BRKXXXX

PACKAGING

1pc bracket per PE bag.

6pcs bracket per package box.

Package box: 558mm*386mm*210mm.





Series: Antenna Accessories

Description: Do-Everything Antenna Bracket

PART NUMBER: BRKXXXX

APPLICATION

Attached To Pole



Contact Factory for updated bracket details about installing bracket on horizontal pipe

Issue: 1912

In the effort to improve our products, we reserve the right to make changes judged to be necessary. CONFIDENTIAL AND PROPRIETARY INFORMATION






Series: Antenna Accessories

Description: Do-Everything Antenna Bracket

PART NUMBER: BRKXXXX

APPLICATION

Attached To I-Beam



Issue: 1912

In the effort to improve our products, we reserve the right to make changes judged to be necessary. CONFIDENTIAL AND PROPRIETARY INFORMATION





Series: Antenna Accessories

Description: Do-Everything Antenna Bracket

PART NUMBER: BRKXXXX

APPENDIX A

Dacromet plating is a new type of surface treatment, compared with the traditional electroplating process, it is also a kind of "green" plating Dacromet. The benefits are:

1. **Super corrosion resistance**: the thickness of Dacromet coating is only 4 to 8 microns, but its rust prevention beats the traditional electric galvanized, hot dip galvanized coating by 7 to 10 times. Using Dacromet processing for standard parts can withstand salt spray test of 1200 h above.

2. No hydrogen brittleness: Dacromet process avoids hydrogen embrittlement phenomenon, so the dacromet coating is very suitable for mechanical parts.

In the effort to improve our products, we reserve the right to make changes judged to be necessary.

3. **The high heat resistance**: Dacromet can resist the corrosion due to high temperature, heat temperature can reach more than 300 °C. For the traditional galvanized process, parts do not resist temperature over 100 °C.

4. **High binding force performance**: Dacromet coating has good adhesion with metal substrate, and with other additional coating has strong adhesion, after processing parts it is easy to spray painting, and the adhesion strength of the organic coating even better than the phosphating film.



17



Мы молодая и активно развивающаяся компания в области поставок электронных компонентов. Мы поставляем электронные компоненты отечественного и импортного производства напрямую от производителей и с крупнейших складов мира.

Благодаря сотрудничеству с мировыми поставщиками мы осуществляем комплексные и плановые поставки широчайшего спектра электронных компонентов.

Собственная эффективная логистика и склад в обеспечивает надежную поставку продукции в точно указанные сроки по всей России.

Мы осуществляем техническую поддержку нашим клиентам и предпродажную проверку качества продукции. На все поставляемые продукты мы предоставляем гарантию.

Осуществляем поставки продукции под контролем ВП МО РФ на предприятия военно-промышленного комплекса России, а также работаем в рамках 275 ФЗ с открытием отдельных счетов в уполномоченном банке. Система менеджмента качества компании соответствует требованиям ГОСТ ISO 9001.

Минимальные сроки поставки, гибкие цены, неограниченный ассортимент и индивидуальный подход к клиентам являются основой для выстраивания долгосрочного и эффективного сотрудничества с предприятиями радиоэлектронной промышленности, предприятиями ВПК и научноисследовательскими институтами России.

С нами вы становитесь еще успешнее!

Наши контакты:

Телефон: +7 812 627 14 35

Электронная почта: sales@st-electron.ru

Адрес: 198099, Санкт-Петербург, Промышленная ул, дом № 19, литера Н, помещение 100-Н Офис 331